

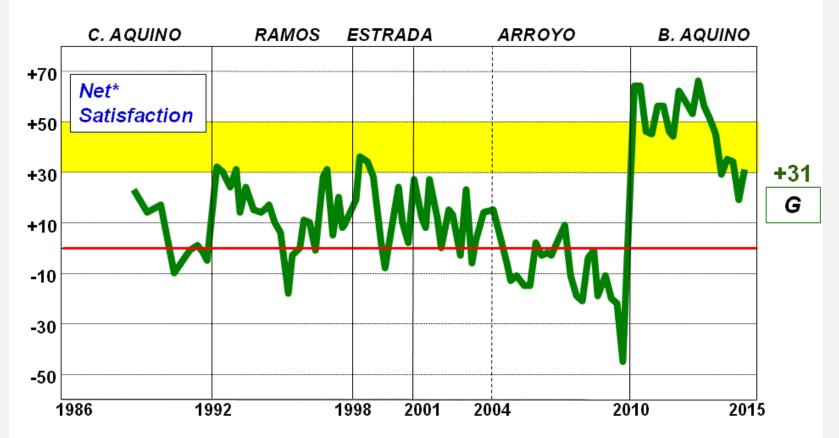
## Bottom-Up-Budgeting Strengthening National-Local Relationships

24 July 2015 Crown Legacy, Baguio City

#### MAXINE TANYA M. HAMADA

Assistant Secretary Department of Budget and Management

#### NET\* SATISFACTION WITH GENERAL PERFORMANCE OF THE NATIONAL ADMINISTRATION, FEB 1989 – JUN 2015



<sup>\*</sup> Net figures (% Satisfied minus % Dissatisfied) correctly rounded.

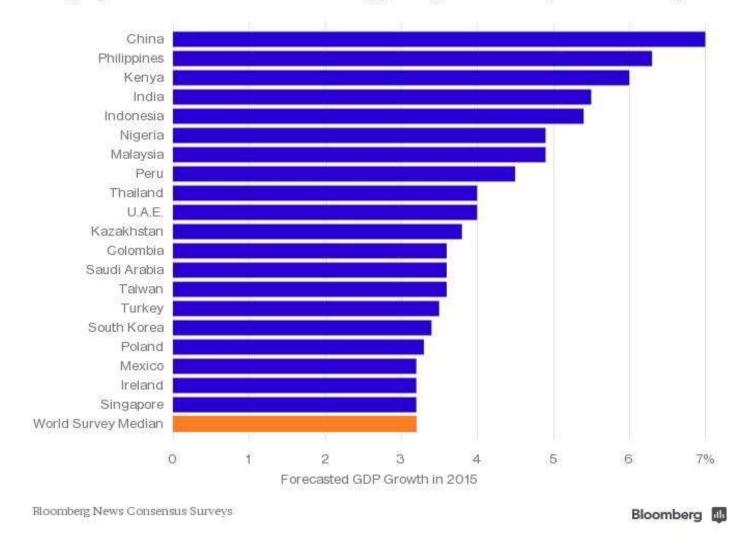


Second Quarter 2015 Social Weather Report

June 5-8, 2015 National Survey

#### This Year's All-Stars of the Global Economy

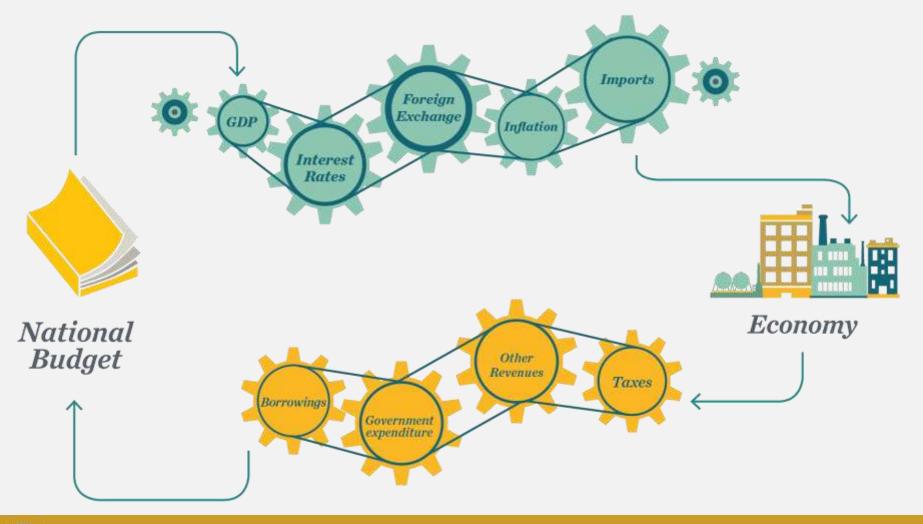
Emerging Asia and Africa seen dominating global growth in 2015, economists say



Source: http://www.bloomberg.com/news/articles/2015-02-25/the-20-fastest-growing-economies-this-year



## The Budget and the Economy



### The Budget Process Before





April



Late Submission of Agency Proposals (w/ much lump sums!)

May



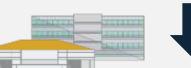
**Deliberations & Finalization** 

June-July



**Budget Submitted** Just Before Deadline

August



**Budget Legislation** 

Also Delayed

September-February



Delayed Implementation

Rainy season leads to delays,



Bidding Takes A Lot of Time



Allotment Release a Bottleneck



**GAA Enacted Late** 

ost overruns & poor quality 3-4 Mondey of Budget and Management

3-4 Months

**A**pril

March

### The Budget Process Now



Early Budget Call January

Agencies have more time to flesh out proposals, align with priorities & engage stakeholders

January-April



Deliberations & Finalization

May-June



July



Budget Legislation On Schedule

August-December



Citizens are more & more empowered throughout the process



Implementation as



GAA Enacted On Time & Serves as Release Doc



Early Bidding



# BUT CAN WE ABSORB FURTHER GROWTH?

# AND WITH GROWTH, CAN WE BUILD GREATER TRUST?

# Our task

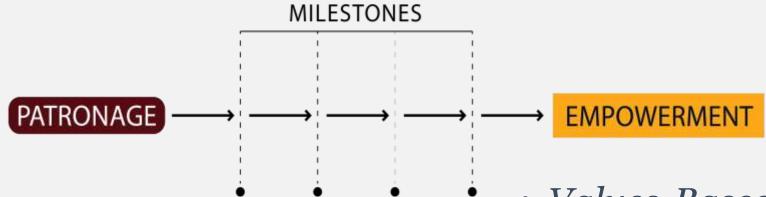
It is institutions that determine the fate of nations - Why Nations Fail by Daron Acemoğlu and James A. Robinson

- Nations fail when institutions are "<u>extractive</u>," protecting the political and economic power of only a small elite that takes income from everyone else.
- Success comes when political and economic institutions are **inclusive** and pluralistic, creating incentives for everyone to invest in the future.

# Our goal

put the country onto a new trajectory, away from patronage politics and corruption, and towards good governance and inclusive growth

# Our Trajectory



- Entitlement
- Dependency
- Poverty
- Institutional Capture
- Opacity

- Values-Based
- Meaningful Devolution
- Meritocracy
- Voice & Vote
- Transparency

# Our pillars

Transformation and setting a new trajectory does not only mean the creation of an effective and efficient state which can deliver public services.

It implies taking on a larger agenda for creating an institutional framework that delivers good governance.

## Transforming the Budget



Spending within means



Spending on the right priorities

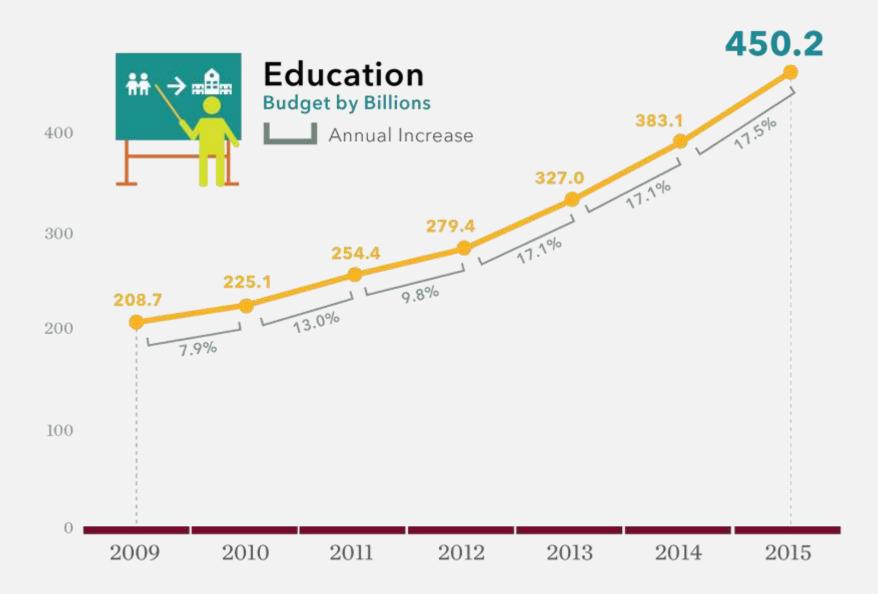


Spending with measurable results

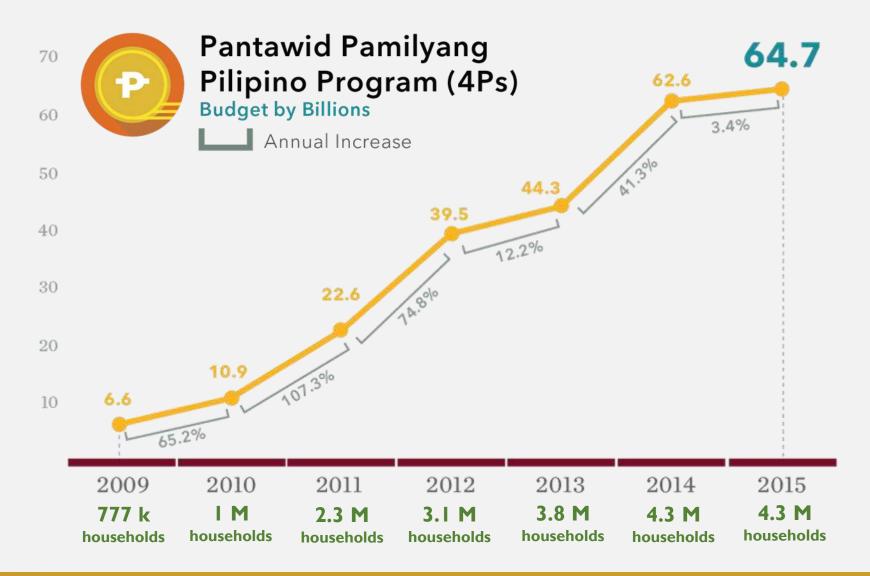


In an empowering regime of transparency, accountability & citizen's engagement

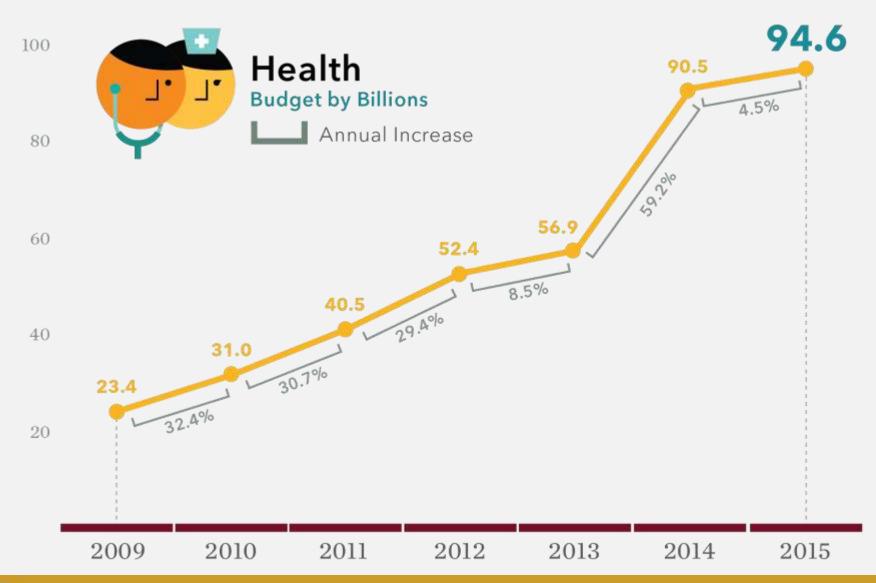
#### RESHAPING BUDGET PRIORITIES



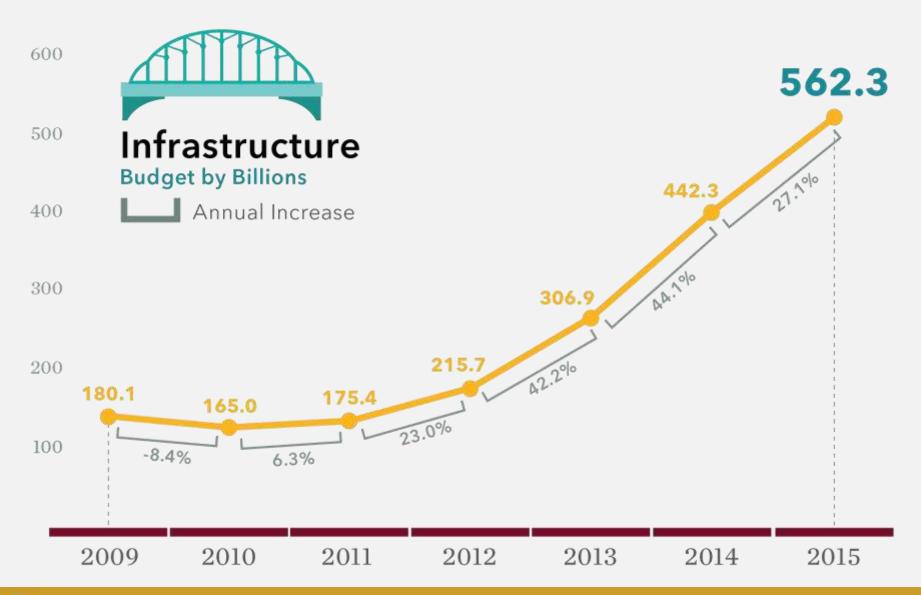
### Reshaping Budget Priorities



#### RESHAPING BUDGET PRIORITIES



#### RESHAPING BUDGET PRIORITIES

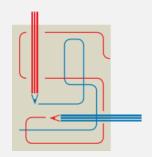


### The "Technical Deficit"

#### **FUNDAMENTAL REASONS:**



Poor planning and linkage with budgeting



Poor capacity for program & project design



Complicated budget release process



Long & tedious procurement process



Poor delivery, monitoring & evaluation

### **Poor Procurement**

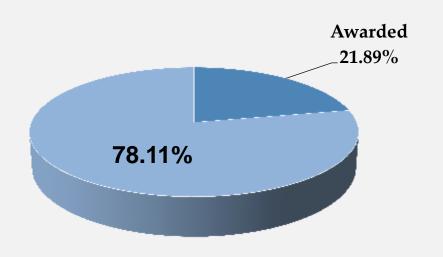
### Total APP vs. Awarded Contract

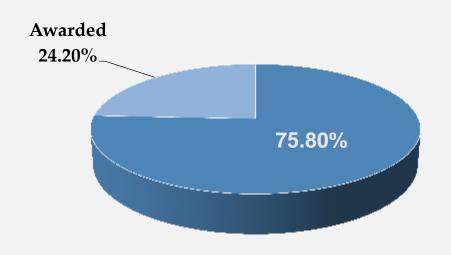
(in terms of amount, NGAs)

2011

APP = PhP 137.91 B Awarded = PhP 30.19 B 2012

APP = PhP 131.17 B Awarded = PhP 31.74 B





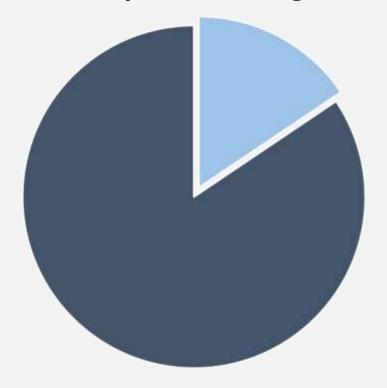
### **Poor Execution**

NG Disbursements Performance, 2014 (in PhP billion)

	Prior Year's Actual	Current Year Performance				Increase/	
		Program	Actual	Deviation		(Decrease)	
				Amount	%	Amount	%
2014	1,880.2	2,284.3	1,981.6	(302.7)	(13.3)	101.5	5.4
Jan-Nov	1,677.3	2,096.4	1,762.3	(334.1)	(15.9)	85.0	5.1
Dec	202.8	187.9	219.3	31.4	16.7	16.5	8.1
2013	1,777.8	1,983.9	1,880.2	(103.7)	(5.2)	102.4	5.8
2012	1,557.7	1,839.7	1,777.8	(61.9)	(3.4)	220.1	14.1
2011	1,552.4	1,711.3	1,557.7	(153.6)	(9.0)	5.3	0.3

## Php468 Billion

carry-over budget



15.57% of the 2016 estimated disbursements

# Meaningful Devolution

# Inclusive Development and Meaningful Devolution

**INCLUSIVE DEVELOPMENT IS HINGED ON:** 



Ability of LGUs to implement programs & projects



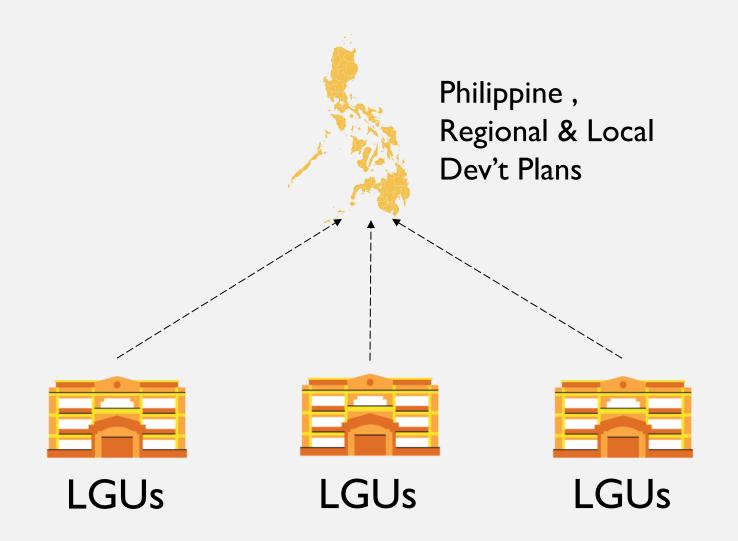
Greater LGU accountability for the results of use of public funds



Increased voice & vote of grassroots communities & local civil society



## Budgeting not linked to Planning



## Revenues lower than target, Actual spending higher



# Budget accountability, reporting, and controls need to be strengthened



## Dependence on IRA:



Indication of weak fund stewardship in LGUs



# LGU-Public Financial Management (PFM)









#### **FY 2016 QUICK OVERVIEW**

#### **PROJECTS**

**14,326** projects

1,514 cities and municipalities (ARMM not included)

**P24.714 B** budget

18% increase from 2015 budget of P20.905B

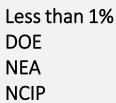
#### **ADMINISTRATIVE COST AND M&E**

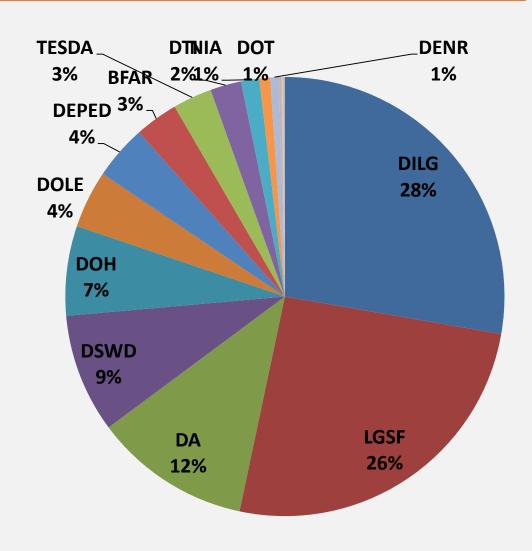
3% M&E: **P741 M** 

PMO Budget (DILG): P350 M

\*Two LGUs did not submit their LPRAP: Pagadian City and Pantar, Lanao del Sur

#### **DISTRIBUTION BY AGENCY**





## Bottom-up-Budgeting



2013 Budget (Enacted)

6062 projects

2014 Budget

(Enacted)

**17398** projects

2015 Budget

(Enacted)

**14300** projects



**P8B** 

P20 B

P20.9 B



595

Cities & Municipalities

1,225

Cities & Municipalities

1,599

Cities & Municipalities

## The Many but Small

Be faithful in small things because it is in them that your strength lies.

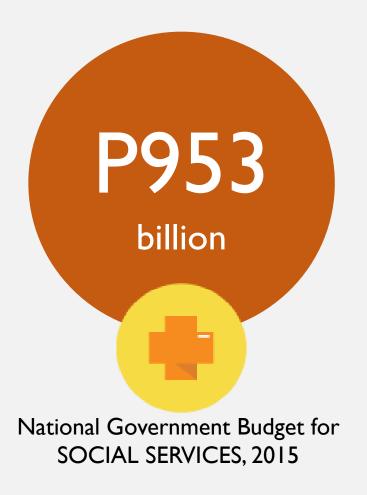
Mother Teresa

You've got to think about big things while you're doing small things, so that all the small things go in the right direction.

**Alvin Toffler** 

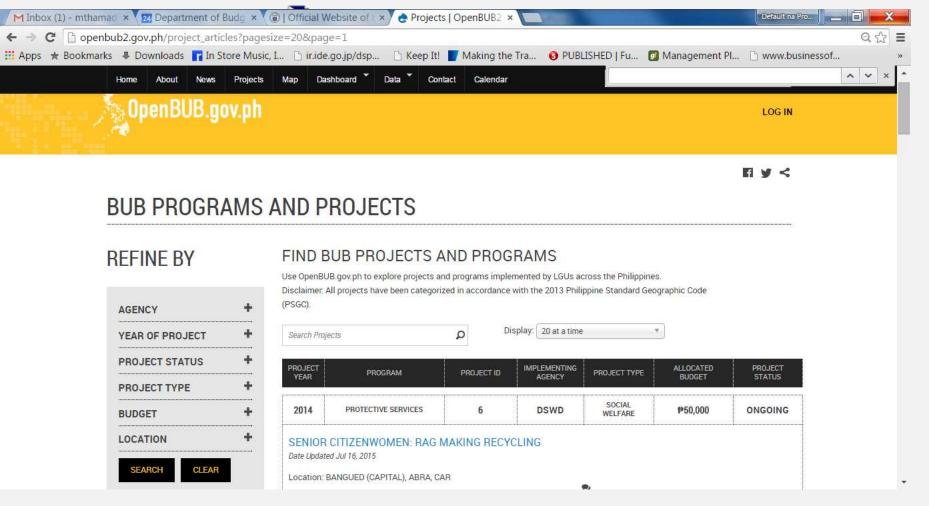
### Huge NG Budget for Social Services

Should this be LGUs' in the first place?



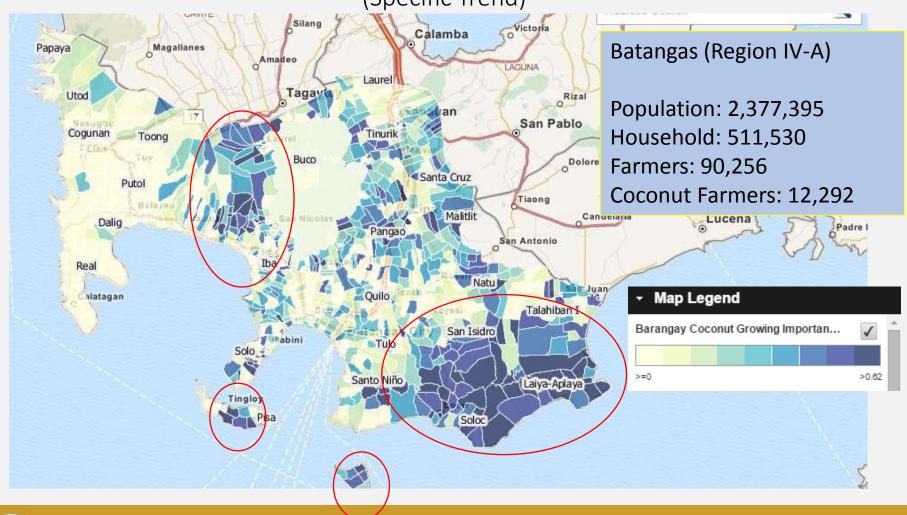


# Online Reporting, Monitoring and Evaluation on openbub.gov.ph



### Better Target Planning usung the RSBSA

Coconut farmers (% of crop farmers) on middle, lower east side of Batangas (Specific Trend)



# Better Monitoring and Reporting with OpenRoads Open Roads platform



### More Work?



We are perfecting the reforms. We must perform as we reform.

# AWARDED 3rd Place (Gold)

OPEN GOVERNMENT AWARDS

Open Government Partnership September 24, 2014 New York City







## NOMINATED as Philippine Entry

OPEN GOVERNMENT AWARDS 2015

Local Governments

<u>Seal of Good Housekeeping</u> and

<u>Performance Challenge Fund</u>













## Bottom-Up-Budgeting Strengthening National-Local Relationships

24 July 2015 Crown Legacy, Baguio City

#### MAXINE TANYA M. HAMADA

Assistant Secretary
Department of Budget and Management